Figgles foundation
1516 3rd Floor & Wazin Nagar Aulta mubarakpur
Dethi - 110003

महोदय, भावत्म निवंद है कि में गुडिया देवी तमरी बच्ची की का ताम परी प्रणापित है मेरी बच्ची की का ताम परी प्रणापित है मेरी बच्ची की ताम माल की अमर में अगंब में कैसर है। तीन माल की का इलाम दिल्ली के AIIMS मेरी बच्ची का इलाम दिल्ली के AIIMS है। डाच्यर में बच्चे का इलाम में काफी धार्य बनाया है हम अपने बच्चे का इलाम करीन में

Giggles Foundation

Giggles Foundation

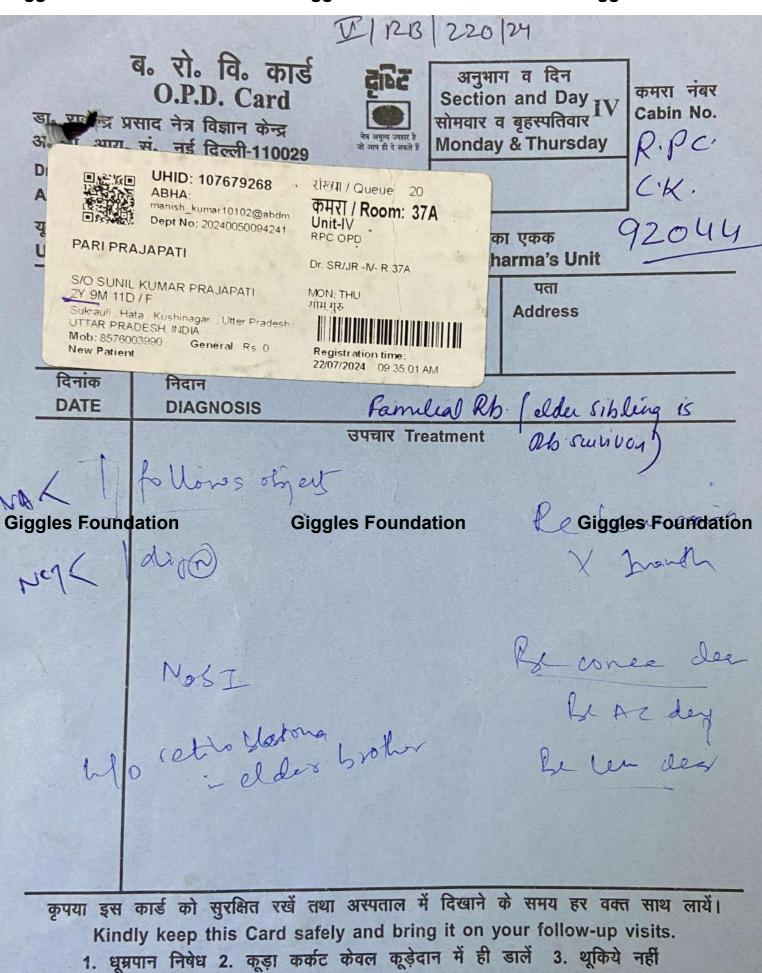
अतः आपसे से निवेदन हैं कि हमारे बच्चे का बलाज कराने में हमारी सहायता करें।

For GIGGLES FOUNDATION

hare Aller Director

जारी जारे था

स्मिवाद



1. No Smoking

2. Use Dustbin

3. No Spitting

दिनाक - Date

उपचार - Treatment

APC HOU



Men at Adv

port plu

port plu

Be my for PSE

O construed on the second for the second forman

who introduced the second forman

Giggles Foundation for a configuration

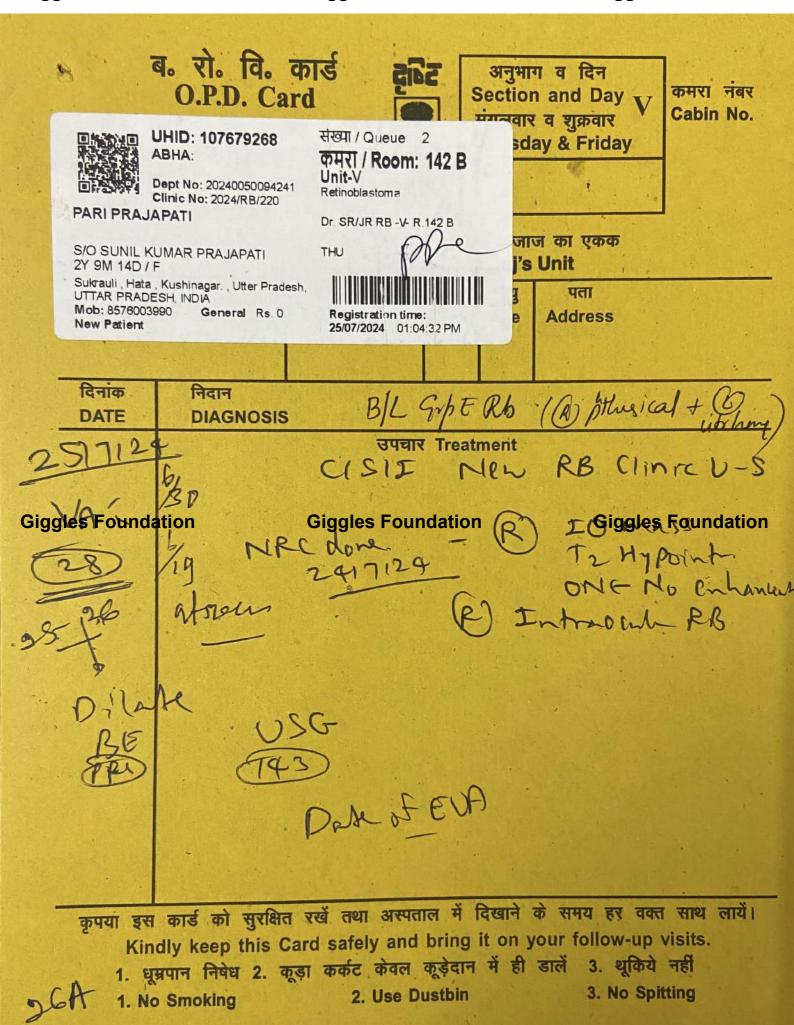
T calcification

cemple superfragented with a anechouse orbit & Brown

Aproly wroner 2

मविशेष्ठ रिपहार है जिनका मनुष्य जीवन में दान करना परमश्रेष्ठ है। इनकी पूर्ण रक्षा कीजिए ताकि ये अपनी रक्षा कर सकें।

Eyes are God's most precious gift to man kind and eye donation is the most noble deed. Take full care of them so that they can take care of you.



Giggles Foundation R. AMBEDKA GIGGLES FOUNDATION CANCER HOSP GIGGLES Foundation ALL INDIA INSTITUTE OF MEDICAL SCIENCES NEW DELHI

DISCHARGE SLIP

Date: 06-08-2024

Indoor RegNo.:0

JHID: IRCH

Ward:DayCare

Consultant Name: DR. SAMEER

BAKHSHI

Patient Name: Pari Prajapati

Age:2 Sex:Female

Admission Date: 8/6/2024 12:00:00

AM

Chemo. Protocol: VEC in /kg D1,D2 q 4 wkly

Diagnosis: RETINOBLASTOMA

Cycle/Day: c1 d2

DRUGS ADMINISTERED

PREMEDICATION GIVEN

Inj Ondansetron 2 mg

Inj Dexamethasone 4 mg

inj Rantac 25 mg

CHEMOTHERAPY/IMMUNOTHERAPY GIVEN


SNo.	Drug Name	Drug Other	Final Dose	Unit	Soln	Infusion
1	Inj Etoposide		<u>5</u> 0mg	250 ml	5%D	2 hrs s Foundation
Giggle	s Foundation	Giggles	Foundation		Giggle	s Foundation

Advice:

Re-appointment In:

On:

Prescribed Treatment



Giggles Foundation R. AMBEDKAr Giggles Foundation CANCER HOSP Giggles Foundation ALL INDIA INSTITUTE OF MEDICAL SCIENCES NEW DELHI

DISCHARGE SLIP

Date: 05-08-2024

Indoor RegNo.:0

THID. IRCH

Ward:DayCare

Consultant Name: DR. SAMEER

BAKHSHI

Patient Name: Pari Prajapati

Age:2 Sex:Female

Admission Date: 8/5/2024 12:00:00

AM

Chemo. Protocol: VEC in /kg D1,D2 q 4 wkly

Diagnosis: RETINOBLASTOMA

Cycle/Day: c1 d1

DRUGS ADMINISTERED

PREMEDICATION GIVEN

Inj Ondansetron 2 mg

Inj Dexamethasone 4 mg

inj Rantac 25 mg

CHEMOTHERAPY/IMMUNOTHERAPY GIVEN

SNo.	Drug Name	Drug Other	Final Dose	Unit	Soln	Infusion
1	Inj Carboplatin		180mg	250 ml	5%D	1 hr
₂ Giggl	les Eoundation	Giggles	Mynage State	250 ml	Giggle	s Fioundation
3	Inj Vincristine		0.5mg		H-MAN	1 hr

Advice:

Re-appointment In:

On:

Prescribed Treatment

Signature of Physician (2002)

Dr. Nik Howard Reservation (2002)

And the state of the state of

https://enospital.anms.edu/enospital/laboratory/printReport/prin **Giggles Foundation**

Giggles Foundation



अखिल भारतीय आयुर्विज्ञान संस्थान,नई दिल्ली ALL INDIA INSTITUTE OF MEDICAL SCIENCES, NEW DELHI NATIONAL CANCER INSTITUTE

UHIL Age

Reg Late:

Ward Name:

Unit hame:

Department: Lab Name:

Gigg

Report Generated Date:

Recommended By:

107679268

2 years 9 months 20 days

Unit-I

Medical Oncology NCI CORE LAB 31/07/2024 04:27 pm

Mr. nitin .

Name:

Sex:

Verification Time:

Lab Ref No:

Unit Incharge:

Sample Collection Date:

Lab Sub Centre: Dept / IRCH No:

Sample Recieved Date:

Mrs Pari Prajapati

Female

31/07/2024 04:27 pm

625

31/07/2024 09:58 am

325142

31/07/2024 01:42 PM

10 - 49 U/L 0Y - 100Y (A)

5.7 - 8.2 g/dL 0Y - 100Y (A)

• 46 - 116 U/L 0Y - 100Y (A)

2.5 - 3.4 g/dL 0Y - 100Y (A)

. 1.2 - 2.2 ratio 0Y - 100Y (A)

< 34 U/L 0Y - 100Y (A)</p>

Sample Details : \$310724187

Report

	Report	
Test Name	Result Comment	Normal Range
Albumin	4.600 g/dL	• 3.2 - 4.8 g/dL 0Y - 100Y (A)
Gamma-Glutamyl Transferase	2	• < 38 U/L 0Y - 100Y (F)
Uric / cid	4.100 mg/dL	• 3.1 - 7.8 mg/dL OY - 100Y (F)
HIV 1 2 Ag/Ab Combo	Giggles Foundation 0.170 Index	 > 1 Index Reactive 0Y - 100Y (A) < 1 Index Non-reactive 0Y - 100Y (A) > 1 Giggles Foundation < 1 Index Non-reactive 0Y -
URE	34.200 mg/dL	100Y (A) • < 50 mg/dL 0Y - 65Y (A)
CRE/TININE	0.400 mg/dL	• 0.5 - 1.1 mg/dL 0Y - 100Y (F)
CALCIUM	9.500 mg/dL	• 8.7 - 10.4 mg/dL 0Y - 100Y (A)
PHOEPHOROUS	6.100 mg/dL	• 2.4 - 5.1 mg/dL 0Y - 100Y (A)
SODIUM (NA)	140 mmol/L	• 132 - 146 mmol/L 0Y - 100Y (A)
POTASSIUM (K.)	5.200 mmol/L	• 3.5 - 5.5 mmol/L 0Y - 100Y (A)
CHLCRIDE(CL-)	108 mmol/L	• 99 - 109 mmol/L 0Y - 100Y (A)
TOTA_BILIRUBIN	0.200 mg/dL	• 0.3 - 1.2 mg/dL 0Y - 100Y (A)
DIRE T BILIRUBIN	0.060 mg/dL	• < 0.3 mg/dL 0Y - 100Y (A)
INDIF ECT BILIRUBIN.	0.14 mg/dL	• < 0.9 mg/dL 0Y - 100Y (A)

26 U/L

53 U/L

6.900 g/dL

2.3

2 ratio

227 I.U.

Giggles Foundation

SGP ALT

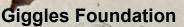
SGO AST

GLOL JLIN

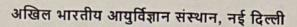
A/G Fatio

TOTA PROTEIN

ALKA INE PHOSPHATASE



Giggles Foundation



(3)

UHID:

Age:

Reg Date:

Ward Name: Unit Name:

Department:

Lab Name:

Report Generated Date:

Recommended By:

107679268

2 years 9 months 20 days

Unit-I

Medical Oncology NCI CORE LAB 31/07/2024 05:39 pm

Mr. nitin

Name:

Sex:

Verification Time:

Lab Ref No:

Unit Incharge:

Sample Collection Date:

Lab Sub Centre:

Dept / IRCH No:

Sample Recieved Date:

Mrs Pari Prajapati

Female

31/07/2024 05:39 pm

1624

31/07/2024 09:58 am

325142

31/07/2024 01:44 PM

Sample Details : E310724187

Report

Test Name

Hemog bin

Hemato rit

RBC Crunt

WECC Int

Platelet Count

MCH

MCHC

RDW

Neutror ils

Lympha ytes

Eosino ills

Monoc, as

Baseph s

Neutron ils - Abs

Lymph: ytes - Abs

Eosino ils - Abs

Monocy es - Abs

Basoph s-Abs

Giggles Foundation

керо

7Giggles Foundation

Comment

10.700 g/dL

37.0755 %

Result

4.950 10\S\6/µL

8.340 10\S\3/µL

369 10\S\3/µL

21.6162 pg

28.86 g/dL

17.100 %

45,500 %

3.53616 10\S\3/µL

0.30024 10\S\3/µL

0.40032 10\S\3/µL

0.05004 10\S\3/µL

3.7947 10\S\3/\uL

42.400 %

3.600 %

4 800 %

0.600 %

Normal Range

• 12 - 15 g/dL 0Y - 100Y (F)

• 36 - 46 % 0Y - 100Y (F)

• 3.8 - 4.8 10^6/µL 0Y - 100Y (F)

• 4 - 10 10^3/µL 0Y - 100Y (A)

• 150 - 400 10^3/µL 0Y - 100Y (A)

. 83 - 1 Giggles Foundation

• 27 - 32 pg 0Y - 100Y (A)

• 31.5 - 34.5 g/dL 0Y - 100Y (A)

• 11.6 - 15 % OY - 100Y (A)

• 40 - 80 % 0Y - 100Y (A)

• 20 - 40 % OY - 100Y (A)

• 0 - 7 % OY - 100Y (A)

• 3 - 11 % OY - 100Y (A)

• 0 - 2 % 0Y - 100Y (A)

• 2 - 7 10^3/µL 0Y - 100Y (A)

• 1 - 3 10^3/µL 0Y - 100Y (A)

• 0.02 - 0.5 10^3/µL 0Y - 100Y (A)

• 0.2 - 1 10^3/µL 0Y - 100Y (A)

0 - 0.1 10³/µL 0Y - 100Y (A)

Overal Comment:

Authorised Signatory

()

<u>Verified By</u> (<u>sumanlabnci</u>)

Giggles Foundation

Giggles Foundation



अखिल भारतीय आयुर्विज्ञान संस्थान,नई दिल्ली

UHID:

Age:

Reg Date:

Ward Name:

Unit Name:

Department: Lab Name:

Report Generated Date:

Recommended By:

107679268

2 years 9 months 30 days

Unit-I

Medical Oncology NCI CORE LAB 10/08/2024 05:52 pm

Dr. Amlesh Seth

Name:

Sex:

Comment

Verification Time:

Lab Ref No:

Unit Incharge:

Sample Collection Date: Lab Sub Centre:

Dept / IRCH No:

Sample Recieved Date:

Mrs Pari Prajapati

Female

10/08/2024 05:52 pm

673

10/08/2024 09:02 am

325142

10/08/2024 01:05 PM

Sample Details: \$100824106

Report

Albumin		
Gamma-Glutamyl	Transferase	
Uric Acid		

Giggles Foundation

CREATININE CALCIUM

Test Name

PHOSPHOROUS

SODIUM (NA) POTASSIUM (K)

CHLORIDE(CL-)

TOTAL BILIRUBIN

DIRECT BILIRUBIN

INDIRECT BILIRUBIN.

SGPT/ALT

SGOT/AST

TOTAL PROTEIN

ALKALINE PHOSPHATASE

GLOBULIN

A/G Ratio

Overall Comment:

4.200 g/dL

Result

7.800 mg/dL

34 Giggles Foundation

0.380 mg/dL

9.300 mg/dL

4.500 mg/dL

135 mmol/L

4.900 mmol/L

101 mmol/L

0.300 mg/dL

0.110 mg/dL

0.19 mg/dL

52 U/L

56 U/L

6.100 g/dL

161 I.U.

1.9

2.21053 ratio

Normal Range

3.2 - 4.8 g/dL 0Y - 100Y (A)

• < 38 U/L 0Y - 100Y (F)

3.1 - 7.8 mg/dL 0Y - 100Y (F)

• < 50 mg/dL 0Y 65Y (A) Giggles Foundation

• 0.5 - 1.1 mg/dL 0Y - 100Y (F)

• 8.7 - 10.4 mg/dL 0Y - 100Y (A)

2.4 - 5.1 mg/dL 0Y - 100Y (A)

• 132 - 146 mmol/L 0Y - 100Y (A)

3.5 - 5.5 mmol/L OY - 100Y (A)

99 - 109 mmol/L 0Y - 100Y (A)

0.3 - 1.2 mg/dL 0Y - 100Y (A)

< 0.3 mg/dL 0Y - 100Y (A)

< 0.9 mg/dL 0Y - 100Y (A

• 10 - 49 U/L 0Y - 100Y (A)

< 34 U/L 0Y - 100Y (A)

5.7 - 8.2 g/dL 0Y - 100Y (A)

46 - 116 U/L 0Y - 100Y (A)

2.5 - 3.4 g/dL 0Y - 100Y (A)

. 1.2 - 2.2 ratio 0Y - 100Y (A)

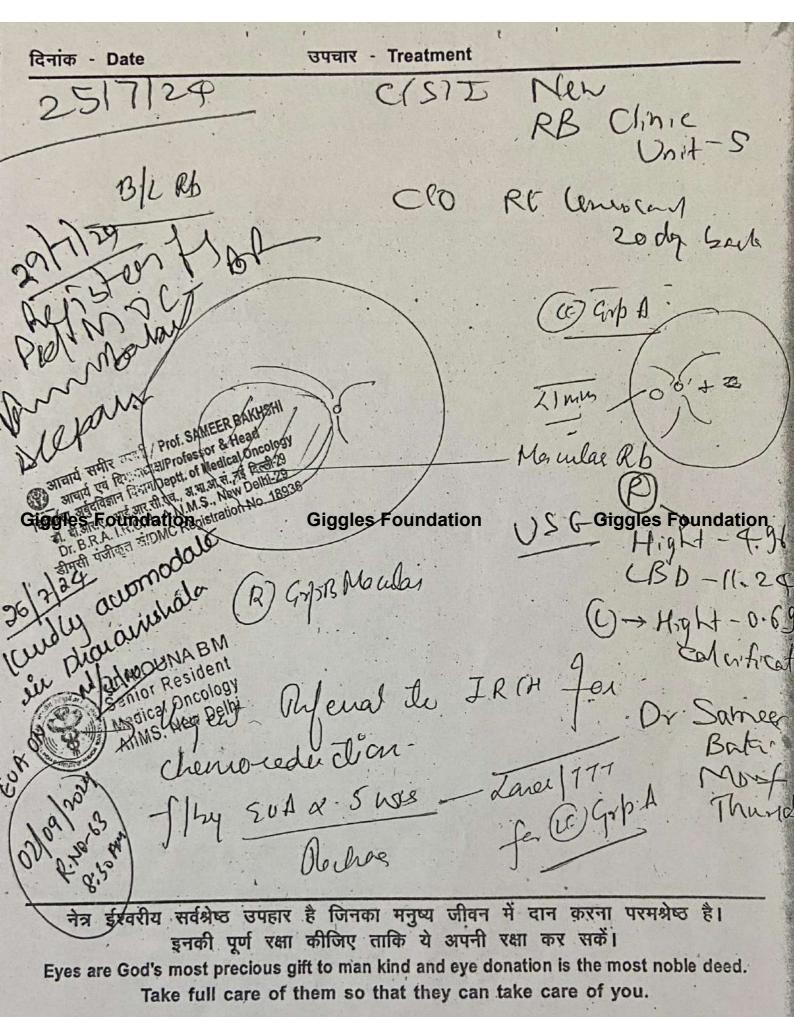
Authorised Signatory

Giggles Foundation

Giggles Foundation

Verified B (anjulabnci)

Giggles Foundation 31-07-2024, 21:51







A - 1/10, GROUND FLOOR & BASEMENT, SAFDARJUNG ENCLAVE NEW DELHI - 110029, CONTACT - 011 - 40727900 / 09599464433 eMAIL:- info@sakshamimaging.com, http://sakshamimaging.com

PATIENT'S NAME: PARI PRAJAPATI	AGE/SEX: 3/F
REF. BY: DR. AIIMS	
TEST NAME: 3T MRI SCAN - CEMRI HEAD & ORBITS	REG./UID: PRI6491
CLIVINI HEAD & ORBITS	EXAM. DATE: 22-JUL-2024

CEMRI BRAIN AND ORBITS

STUDY PROTOCOLS:

MR IMAGING OF THE BRAIN WAS PERFORMED USING FLAIR, T1 AND T2 WEIGHTED AXIAL SECTIONS, AND CORRELATED WITH T2W SAGITTAL AND FLAIR CORONAL IMAGES. IMAGING OF ORBITAL REGIONS WAS PERFORMED USING CORONAL STIR, T1W AND T2W SECTIONS AND CORRELATED WITH T1W AND T2W AXIAL AND SAGITTAL IMAGES. POST CONTRAST SE T1 WEIGHTED IMAGES WERE ALSO OBTAINED IN CORONAL, SAGITTAL AND AXIAL PLANES.

FINDINGS:

There is evidence of intra ocular altered signal intensity heterogeneously enhancing mass lesion is seen in the posterior chamber of the right eye ball along the retinal margin posteriorly measuring approx. 7 x 14 mm in size. The lesion shows hyperintensity on T2 / STIR images and hypointensity on T1W images

The cerebral parenchyma appears normal in signal intensity with maintained grey and white matter differentiation. No focal parenchymal lesion or signal alteration is apparent, at present.

Both cerebellar hemisphere and brainstem appear normal in morphology and signal intensity. Cerebellopontine angle regions appear normal.

Basal ganglia and thalamic regions appear normal in signal intensity.

Ventricles are normal in shape, size and outline. Septum is in midline. Basal cisterns and sylvian fissures are normal.

Giggles Foundation Sellar and parasellar regions appear normal. Giggles Foundation

Giggles Foundation

Left eye ball is normal in MR morphology and signal intensity pattern.

Bilateral optic nerves appear normal.

Optic chiasma appears normal in contours and signal intensity, at present.

Bilateral cavernous sinuses appear normal.

IMPRESSION: CEMR imaging reveals:

Intra ocular altered signal intensity heterogeneously enhancing mass lesion in the posterior chamber of the right eye ball along the retinal margin posteriorly - likely retinoblastoma.

Please correlate clinically.

Dr. Sacchidanand Purkait	Dr. K. K. MISHRA	Dr. Bhavesh Patel	Dr. Ravianka Arora
Chief Consultant Radiologist	Consultant Radiologist	Consultant Radiologist	Consultant Radiologist

Reported & Signed by:



Dr BHAVESH PATEL

Disclaimer: It is an interpretation of medical imaging/diagnostic based on clinical data which is being provided in an electronic format which does not require any physical signatures. All modern machines/procedures have their own limitation. This is neither complete nor accurate; hence, findings should always be interpreted in the light of clinico-pathological correlation. This is a professional opinion, not a diagnosis. Not meant for medico legal purposes. Any typographical error should be informed and report sent for correction within 7 days.

SAKSHAM IMAGING AND DIAGNOSTICS PRIVATE LIMITED
CIN-U74999DL2018PTC338900



ब. रो. वि. कार्ड O.P.D. Card

अनुभाग व दिन Section and Day V मंगलवार व शुक्रवार Tuesday & Friday

कमरा नंबर Cabin No.

डा. राजेन्द्र प्रसाद नेत्र विज्ञान केन्द्र अ. भा. आयु. सं., नई दिल्ली-110029

Dr. Rajendra Prasad Centre for Ophthalmic Sciences A.I.I.M.S., New Delhi-110029

यू.एच.आई.डी. संख्या

आचार्य एम.एस. बजाज का एकक Prof. M.S. Bajaj's Unit

UHID No. 107679268

पुत्र/पुत्री/पत्नी ं रोगी का नाम लिंग | आय पता Name of the Patient Sex S/D/W Age Address Pari Pgrajapati दिनांक निदान IS (F) Grb B Manulai Rb

उपचार Treatment

८।ऽ। B SR Radiology INPL DIAGNOSIS DATE

24/7m

Giggles Foundation

Giggles Foundation

Giggles Foundation

To hypointonse Intra oculor mais. Showly faint exhancemen. Mons no 2600 enhancement

Inabular RB

(PRC) - Flu. m KB ellini tom. (1426) at 2 pm.

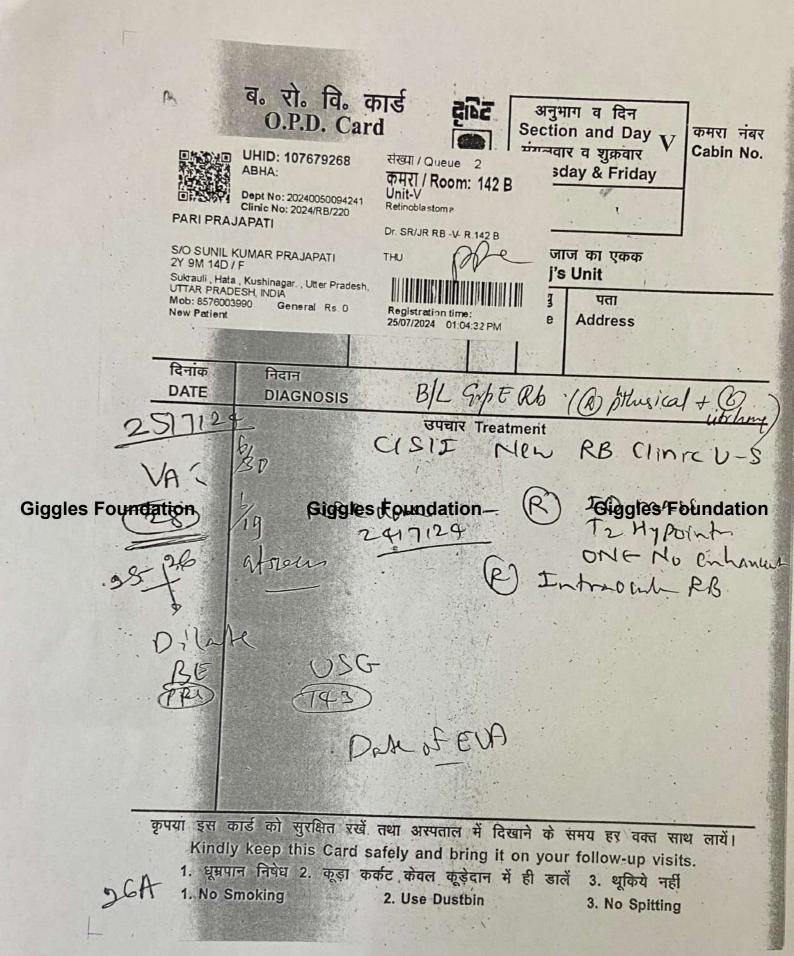
कृपया इस कार्ड को सुरक्षित रखें तथा अस्पताल में दिखाने के समय हर वक्त साथ लायें। Kindly keep this Card safely and bring it on your follow-up visits.

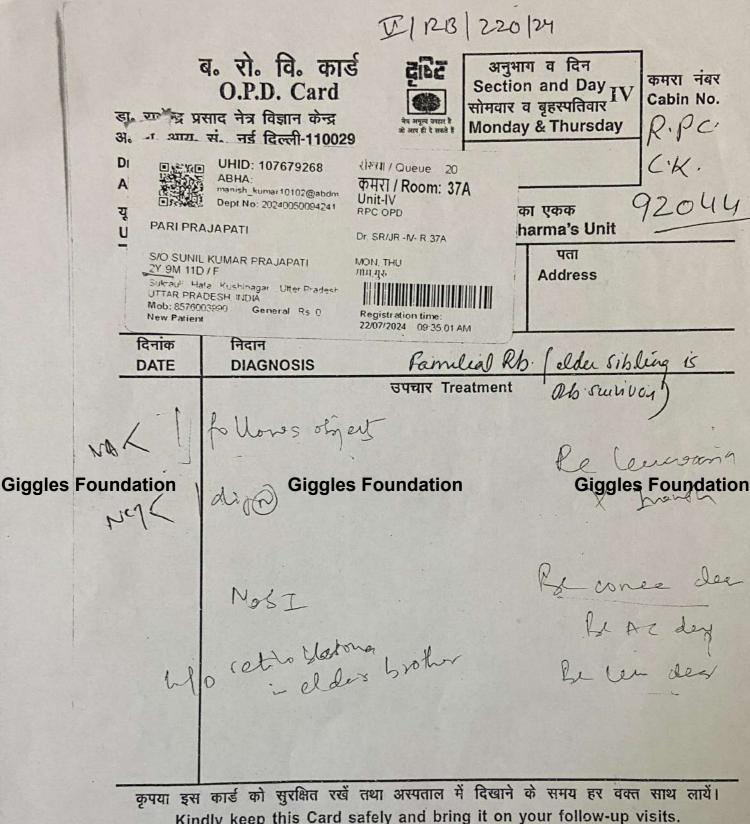
1. धूम्रपान निषेध 2. कूड़ा कर्कट केवल कूड़ेदान में ही डालें 3. थूकिये नहीं

1. No Smoking

2. Use Dustbin

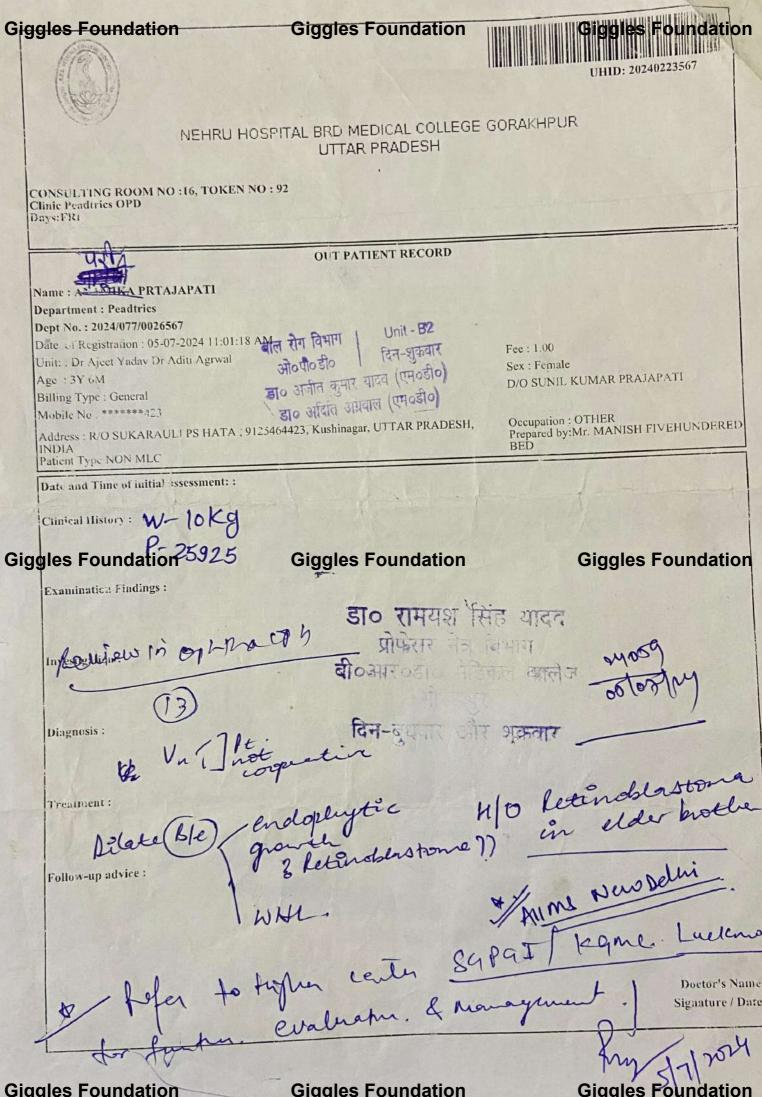
3. No Spitting





Kindly keep this Card safely and bring it on your follow-up visits.

- 1. धूम्रपान निषेध 2. कूड़ा कर्कट केवल कूड़ेदान में ही डालें 3. थूकिये नहीं
- 1. No Smoking
- 2. Use Dustbin
- 3. No Spitting



Giggles Foundation

Giggles Foundation



अखिल भारतीय आयुर्विज्ञान संस्थान, नई दिल्ली

UHID:

107679268

Age:

2 years 10 months 10 days

Reg Date:

Ward Name:

Unit Name:

Department:

Lab Name: Report Generated Date:

Recommended By:

Medical Oncology

21/08/2024 03:10 pm

NCI CORE LAB

Dr. Amlesh Seth

Unit-I

Name:

Sex :

Verification Time:

Lab Ref No:

Unit Incharge:

Sample Collection Date:

Lab Sub Centre:

Dept / IRCH No:

Sample Recieved Date:

Mrs Pari Praja ati

Female

21/08/2024 03:1 pm

1733

21/08/2024 08:2 am

325142

21/08/2024 01:1 PM

Sample Details: E210824040

Report

Test Name

Hemoglobin

Hematocrit

RBC Count **Giggles Foundation** WBC Count

Platelet Count

MCV

MCH

MCHC

RDW

Neutrophils

Lymphocytes

Eosinophils

Monocytes Basophils

Neutrophils - Abs

Lymphocytes - Abs

Eosinophils - Abs

Monocytes - Abs

Basophils-Abs

Comment

10.100 g/dL

34.091 %

Result

4.670 10\S\6/µL

Giggles Foundation

617 10\S\3/µL

73.000 fL

21.6274 pg

29,6266 g/dL

17.100 %

48.000 %

% 43.400

1.000 %

3.700 %

1.000 %

5.4816 10\S\3/µL

4.95628 10\S\3/µL

0.1142 10\S\3/µL

0.42254 10\S\3/µL

0.1142 10\S\3/µL

Normal Range

• 12 - 15 g/dL 0Y - 100Y (F

• 36 - 46 % 0Y - 100Y (F)

• 3.8 - 4.8 10^6/µL 0Y - 10(Y (F)

. 4-10 Giggles 1 Foundation

• 150 - 400 10^3/µL 0Y - 100Y (A)

• 83 - 101 fL 0Y - 100Y (A)

27 - 32 pg 0Y - 100Y (A)

• 31.5 - 34.5 g/dL 0Y - 100 (A)

• 11.6 - 15 % OY - 100Y (A

• 40 - 80 % OY - 100Y (A)

20 - 40 % 0Y - 100Y (A)

• 0 - 7 % OY - 100Y (A)

• 3 - 11 % OY - 100Y (A)

• 0 - 2 % 0Y - 100Y (A)

• 2 - 7 10^3/µL 0Y - 100Y (\)

1 - 3 10³/µL 0Y - 100Y (A)

• 0.02 - 0.5 10^3/µL 0Y - 100Y (A)

· 0.2 - 1 10^3/µL 0Y - 100Y (A)

0 - 0.1 10³/µL 0Y - 100Y (A)

Overall Comment:

Authorised Signatory Giggles Foundation

Giggles Foundation

Verified B (ashishlabnci) Giggles Foundation

Giggles Foundation

3018 andation **Giggles Foundation**

DR. B.R.A. IRCH, AHMS, NEW DELIH

IRCH No. 325142

Reg.Date-12/08/2024 Clinic No. 2024//7684

UHID-107679268

Sex/Age F/2Y

Clinic Paediatric Medical Oncology Clinic Deptt. MEDICAL ONCOLOGY

General

नाम

Name PARI PRAJAPATI

W/O-SUNIL KUMAR PRAJAPATI

Phone No. 8576003990

Room Board Room (Shift Afternoon) Address Sukrauli, Hata, Kushinagar, Utter Pradesh, UTTAR PRADESH,

Routine/Urgent:

B.R.A. IRCH, AIIMS, NEW DELHI **JHAJJAR**

r Investigations

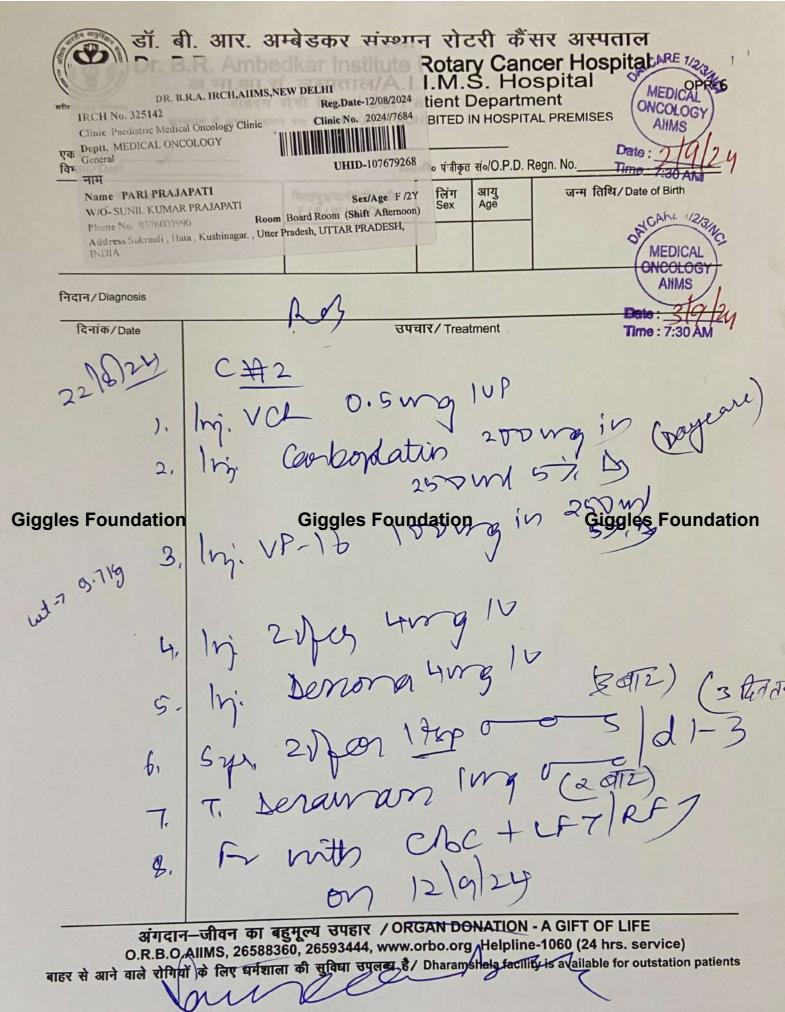
- Clinical Diagnosis
- Clinical Details:
- Payment Status: Paying

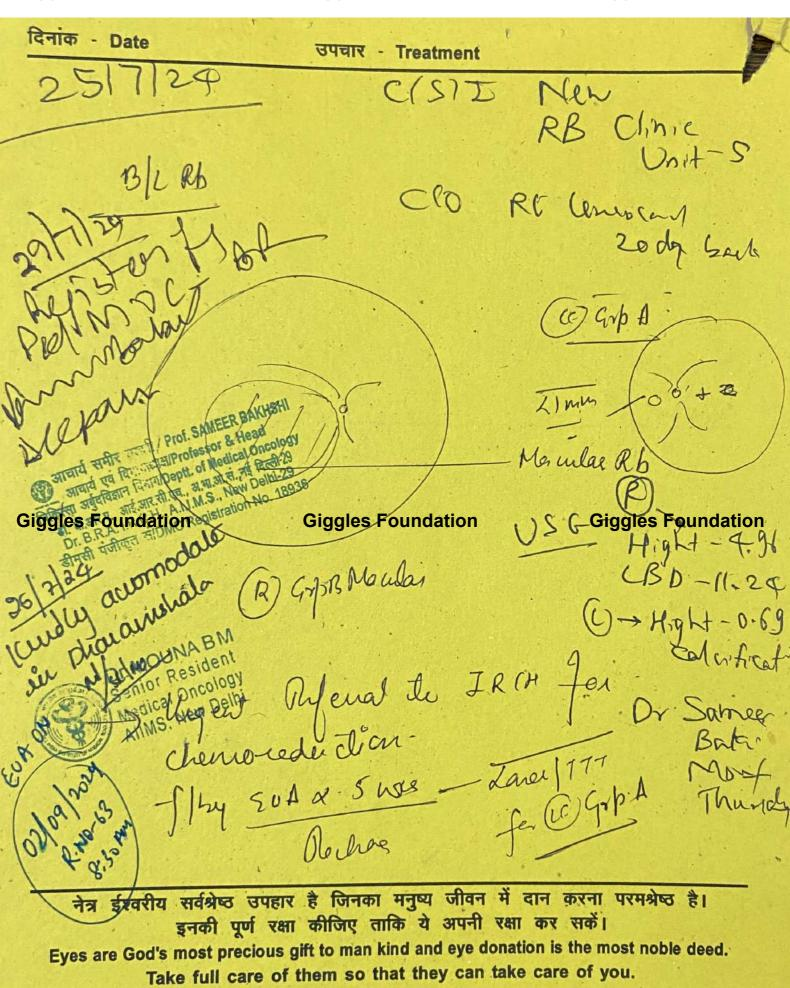
EHS (No:)

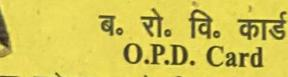
Exempted by (Sign & Stamp)

Parameters	Parameters	Parameters	Parameters
CBC+DLC	Amylase	FSH	CSF Chloride
CBC+DLC+ Reticulocyte	Lipase	LH	CSF Glucose
PT	Magnesium	Estradiol	CSF Protein
INR	Cholesterol	Progesterone	Peritoneal or Pleural or Drain or Other Fluid: Albumin
APTT	Triglyceride	Cortisol	Peritoneal or Pleural or Drain or Other Fluid: Creatinine
TT	VLDL	Vitamin D	Peritoneal or Pleural or Drain or Other Fluid: Glucose
D Dimer	LDL	Testosterone	Peritoneal or Pleural or Drain or Other Fluid: LDH
Fibrinogen	HDL	Iron	Peritoneal or Pleural or Drain or Other Fluid: Lipase
Glucose R	IgG	Transferrin	Peritoneal or Pleural or Drain or Other Fluid: Total Protein
Glucose F	IgA	Ferritin	Peritoneal or Pleural or Drain or Other Fluid: Triglyceride
gles Foundati	On ^{IgM}	Giagles Fo	oundation leural or Drain or Other Giggles Fou

Glucose F	IgA	Ferritin	Peritoneal or Pleural or Drain or Other Fluid: Triglyceride
ggles Foundat	tion ^{IgM}	Giggles Fo	undation leural or Drain or Other Giggles Foundatio
GTT-50g Glucose	LDH	Vitamin B12	Peritoneal/Pleural/Drain/Other Fluid: Amylase
GTT-75g Glucose	CRP	Folate	Urine Protein
GTT- 100g Glucose	IL-6	Homocysteine	Urine Glucose
Urea	HCV	Troponin	Urine Urea
Creatinine	CHIV	CKNAC	Urine Creatinine
Uric Acid	HBsAg	СК МВ	Urine Uric acid
Calcium	Anti HAV (Total)	AFP	
Phosphorus	Anti HAV (IgM)	CA125 (Rs.500/-)	Requesting Doctor
Sodium	HBc IgM	CA19.9	N
Potassium	HBc Total	CEA	Name:
Chloride	HBeAg	PSA	Department:
Total Bilirubin	TSH	Free PSA	
Direct Bilirubin	FT3	β-НСС	Sign:
SGPT/ALT	FT4	HbAlc	J. S. Garage
SGOT/AST	T3		Seal:
Total protein	T4		33.
Albumin	Prolactin		
Alkaline Phosphatase	PTH		
GGT Procalcitonin (Rs.1350/-		打馬來 唐 11	







अनुभाग व दिन Section and Day V मंगलवार व शुक्रवार Tuesday & Friday

कमरा नबर Cabin No.

डा. राजेन्द्र प्रसाद नेत्र विज्ञान केन्द्र अ. भा. आयु. सं., नई दिल्ली-110029

Dr. Rajendra Prasad Centre for Ophthalmic Sciences A.I.I.M.S., New Delhi-110029

यू.एच.आई.डी. संख्या

UHID No. 107679268

आचार्य एम.एस. बजाज का एकक Prof. M.S. Bajaj's Unit

ं रोगी का नाम पुत्र/पुत्री/पत्नी लिंग आयू Name of the Patient S/D/W Sex Age Address Pari Pgrajapati

दिनांक DATE

24/7/my

DIAGNOSIS

उपचार Treatment

CISIB SR Radiology INPL

Giggles Foundation

Giggles Foundation

Giggles Foundation

To hypointonse Intra oculor mais. Thousy faint enhancemen. priner & sellar area - no enhancemen ON shows no 2600 enhancem

- Flum KB chim tom. (1428)

at 2 pm.

कृपया इस कार्ड को सुरक्षित रखें तथा अस्पताल में दिखाने के समय हर वक्त साथ लायें। Kindly keep this Card safely and bring it on your follow-up visits.

1. धूम्रपान निषेध 2. कूड़ा कर्कट केवल कूड़ेदान में ही डालें 3. थूकिये नहीं

1. No Smoking

PRC

2. Use Dustbin

3. No Spitting

